Vector Frame Light Box R-07

VF-LB-R-07

Vector Frame™ fabric light boxes feature durable 100mm aluminum extrusion frames, push-fit back-lit fabric graphics and LED top and bottom lighting. Single and double-sided graphic options are available. LED lights come adhered to the frame, making set-up as simple as assembling the frame, applying the push-fit graphics and plugging in the electrical cord!





We are continually improving and modifying our product range and reserve the right to vary the specifications without prior notice. All dimensions and weights quoted are approximate and we accept no responsibility for variance. E&OE. See Graphic Templates for graphic bleed specifications.

features and benefits:

- 100mm (4") silver extrusion frame

- Integrated LED lighting strips top & bottom
- Single or double-sided push-fit fabric
- graphics
- Easy assembly

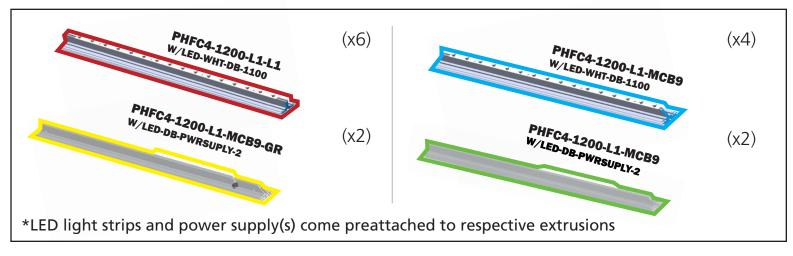
- Comes packaged with two OCH wheeled molded case for transport and storage
- Lifetime hardware warranty against
- manufacturer defects

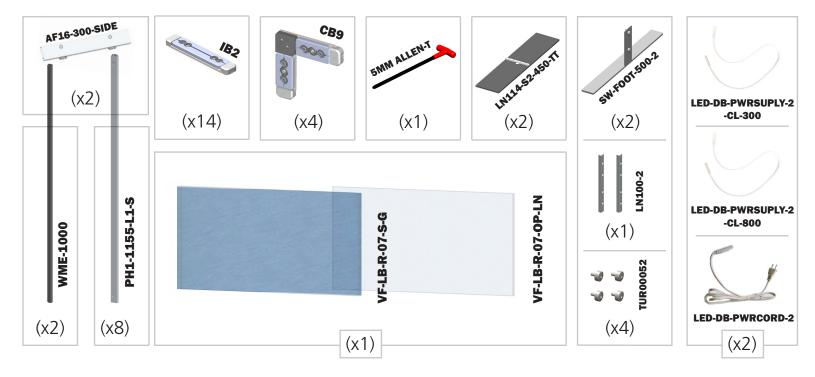
dimensions:

Hardware	Graphic
Assembled unit: 236.5" w x 94.7" h x 19.7" d 6006mm(w) x 2405mm(h) x 500mm(d) Approximate weight: 190 lbs / 86 kgs	Refer to related graphic template for more information. Visit: https://www.theexhibitorshandbook.com/ download-graphic-templates
Shipping	additional information:
Packing case(s): 2 OCH	Graphic material: Backlit Intensity push-fit fabric graphics
Shipping dimensions: 50"l x 29"h x 12"d 1270mm(l) x 737mm(h) x 305mm(d) Approximate total shipping weight (includes cases & graphics): 244 lbs / 111 kgs	When included in a larger kit, a different packaging solution will be listed to accommodate all contents of the kit. Individual packaging no longer provided.
	This product may include the following materials for recycle: aluminum, select wood, fabric, cardboa paper, steel, and plastics.

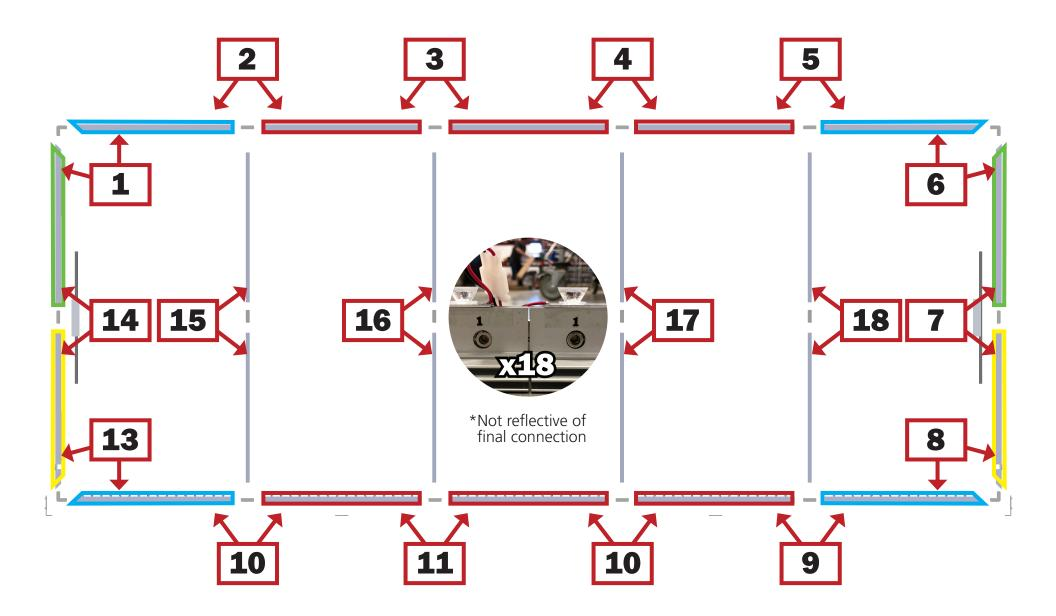
06/13/2019

*Not to scale





WME-1000



Back View

